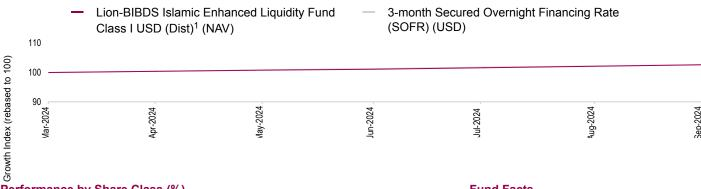
Lion-BIBDS Islamic Enhanced Liquidity Fund



The Fund aims to preserve capital and enhance income, while keeping overall portfolio risk low and maintaining a high level of liquidity. The Fund will invest in an actively managed and broadly diversified portfolio of global Shariah-Compliant short-term fixed income instruments, including but not limited to Islamic deposits, money market instruments and Sukuk approved by the Shariah Advisory Body of BIBD Securities Sdn Bhd.

Cumulative Performance



Performance by Share Class (%)

| | | . , | | | | | | | |
|--------------------------------|------------|------|------|------|-----|-----|-----|-----|-----------------|
| | | 1 M | 3 M | 6 M | 1 Y | 3Y | 5Y | 10Y | Since Incept |
| I USD (Dist) ¹ | NAV | 0.47 | 1.42 | 2.57 | N/A | N/A | N/A | N/A | 2.84 |
| | NAV^ | 0.47 | 1.42 | 2.57 | N/A | N/A | N/A | N/A | 2.84 |
| | Benchmark# | 0.43 | 1.32 | 2.65 | N/A | N/A | N/A | N/A | 3.06 |
| A USD (Acc) ¹ | NAV | 0.45 | 1.37 | N/A | N/A | N/A | N/A | N/A | 2.13 |
| | NAV^ | 0.45 | 1.37 | N/A | N/A | N/A | N/A | N/A | 2.13 |
| | Benchmark* | 0.43 | 1.32 | N/A | N/A | N/A | N/A | N/A | 2.65 |
| A USD (Dist) ¹ | NAV | 0.45 | 1.37 | N/A | N/A | N/A | N/A | N/A | 1.76 |
| | NAV^ | 0.45 | 1.37 | N/A | N/A | N/A | N/A | N/A | 1.76 |
| | Benchmark# | 0.43 | 1.32 | N/A | N/A | N/A | N/A | N/A | 2.21 |
| I USD (Acc) ¹ | NAV | 0.47 | 1.43 | N/A | N/A | N/A | N/A | N/A | 1.74 |
| | NAV^ | 0.47 | 1.43 | N/A | N/A | N/A | N/A | N/A | 1.74 |
| | Benchmark# | 0.43 | 1.32 | N/A | N/A | N/A | N/A | N/A | 1.76 |
| A SGD H (Acc) ¹ | NAV | 0.28 | N/A | N/A | N/A | N/A | N/A | N/A | 0.50 |
| | NAV^ | 0.28 | N/A | N/A | N/A | N/A | N/A | N/A | 0.50 |
| | Benchmark# | 0.24 | N/A | N/A | N/A | N/A | N/A | N/A | 0.52 |
| A SGD H (Dist) ¹ | NAV | 0.27 | N/A | N/A | N/A | N/A | N/A | N/A | 0.52 |
| | NAV^ | 0.27 | N/A | N/A | N/A | N/A | N/A | N/A | 0.52 |
| | Benchmark# | 0.24 | N/A | N/A | N/A | N/A | N/A | N/A | 0.52 |
| | | | | | | | | | |

Past performance is not necessarily indicative of future performance

Return periods longer than 1 year are annualised. Source: Lion Global Investors Ltd / Morningstar

Fund Facts

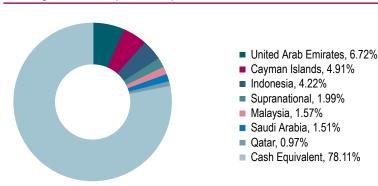
| Fund Facts | |
|----------------------|---|
| Fund Inception Date: | |
| Class I USD (Dist) | 4 Mar 2024 |
| Class A USD (Acc) | 29 Apr 2024 |
| Class A USD (Dist) | 24 May 2024 |
| Class I USD (Acc) | 3 Jun 2024 |
| Class A SGD H (Acc | 5 Aug 2024 |
| Class A SGD H (Dist |) 12 Aug 2024 |
| Subscription Mode: | Cash, SRS ² |
| Minimum Investment | : |
| Class I USD | USD 1,000,000 |
| Class A USD | USD 1,000 |
| Class A SGD H | SGD 1,000 |
| Initial Charge: | |
| Class I | Currently 0% to 2% Maximum 2% |
| Class A | Currently 0% to 2% Maximum 2% |
| Management Fee: | |
| Class I | Currently 0.30% p.a. Maximum 2.00% p.a. |
| Class A | Currently 0.45% p.a. Maximum 2.00% p.a. |
| Valuation Dealing: | Every dealing day |
| NAV Price: | |
| Class I USD (Dist) | USD 1.028 |
| Class A USD (Acc) | USD 1.022 |
| Class A USD (Dist) | USD 1.018 |
| Class I USD (Acc) | USD 1.018 |
| Class A SGD H (Acc |) SGD 1.006 |
| Class A SGD H (Dist |) SGD 1.006 |
| Fund Size: | USD 50.30 million |
| | |

Lion-BIBDS Islamic Enhanced Liquidity Fund

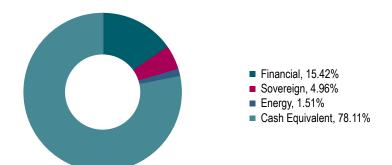


0.97

Country Allocation (% of NAV)6



Sector Allocation (% of NAV)



#Benchmark: 3-month Secured Overnight Financing Rate (SOFR) (in respective share class currency)

NAV: Data do not include Initial Charge

NAV^: Data include Initial Charge for the respective share classes (where applicable)

¹Returns are based on a single pricing basis. Dividends are reinvested net of all charges payable upon reinvestment and in respective share class currency terms.

²Supplementary Retirement Scheme ("SRS") monies may be used to purchase A SGD H Class Units only.

³Yield-to-Maturity refers to the expected annual gross return assuming that the Islamic deposits, money market instruments and Sukuk in the portfolio are held till maturity. In local currency yield terms and on unhedged foreign exchange basis.

⁴Inclusive of cash equivalents which are assumed to be zero duration. Cash equivalents include Islamic Deposits and Cash.

⁵Takes the worst of S&P, Moody's, Fitch or Internal ratings and based on a straight-line model.

⁶Country Allocation refers to the domiciliation of the issuing entity for the securities.

⁷Top Holdings excluding cash equivalents. Cash equivalents include Islamic Deposits and Cash.

Negative cash equivalent is contributed by various factors such as cash balances, expenses, forward/spot FX, payables and receivables. (If applicable.)

The above is based on information available as of 30 September 2024, unless otherwise stated. Securities referenced are not intended as recommendations to buy or sell securities. For explanation of additional technical terms, please visit www.lionglobalinvestors.com

Fund Characteristics

| rund Characteristics | |
|---|------------|
| Weighted Yield to Maturity ³ | 5.29% |
| Weighted Duration ⁴ | 0.43 years |
| Weighted Credit Rating⁵ | Α |
| Credit Rating (% of NAV) ⁵ | |
| Investment Grade | 100.00 |
| Currency Exposure (% of NAV) | |
| SGD | 0.53 |
| USD | 99.47 |
| Total | 100.00 |
| Top Holdings (% of NAV) ⁷ | |
| BOUBYAN SUKUK LTD (REG S) (REG) 2.5 93% 18/02/2025 | 4.53 |
| DIB SUKUK LTD (REG S) (REG) 2.95% 20/02/2025 | 2.86 |
| EI SUKUK CO LTD (REG S) (REG) 1.82 % 23/09/2025 | 7 2.82 |
| IILM 2 SA (SER 2420) (REG S) 5.4% 0 3/10/2024 | 1.99 |
| MALAYSIA SOVEREIGN SUKUK (REG S) 3.043% 22/04/2025 | 1.57 |
| DIB SUKUK LTD (REG S) (REG) 2.95% 6/01/2026 | 1 1.56 |
| SA GLOBAL SUKUK LTD (SER REGS) (REG S) (REG) 1.602% 17/06/2026 | 1.51 |
| PERUSAHAAN PENERBIT SBSN (REG S) (REG) 4.325% 28/05/2025 | 1.40 |
| SIB SUKUK CO III LTD (REG S) (REG) 2.85% 23/06/2025 | 1.37 |

025 Codes

| Codes | |
|----------------------|----------------------------|
| Class I USD (Dist) | SGXZ21242334 LBLFUSD SP |
| Class A USD (Acc) | SGXZ71076509 LBLFUAA SP |
| Class A USD (Dist) | SGXZ81299281 LBLFUAD SP |
| Class I USD (Acc) | SGXZ46797569 LBLFUSA SP |
| Class A SGD H (Acc) | SGXZ40015547 LBLFSAA SP |
| Class A SGD H (Dist) | SGXZ40920829 LBLFSAD SP |
| | |

MAR SUKUK LTD (REG S) 2.21% 02/09/2

Lion-BIBDS Islamic Enhanced Liquidity Fund



For further information or to obtain a copy of the prospectus:

Funds Hotline | +65 6417 6900 Facsimile | +65 6417 6806 www.lionglobalinvestors.com Lion Global Investors Limited 65 Chulia Street #18-01 OCBC Centre Singapore 049513

This advertisement or publication has not been reviewed by the Monetary Authority of Singapore. It is for information only, and is not a recommendation, offer or solicitation for the purchase or sale of any capital markets products or investments and does not have regard to your specific investment objectives, financial situation, tax position or needs.

You should read the prospectus and Product Highlights Sheet of the relevant fund which are available and may be obtained from Lion Global Investors Limited ("LGI") or any of its distributors, for further details including the risk factors and consider if a fund is suitable for you and seek such advice from a financial adviser if necessary, before deciding whether to invest in the fund. Applications for units in our funds must be made on forms accompanying the prospectus.

Investments in our funds are not obligations of, deposits in, guaranteed or insured by LGI or any of its affiliates and are subject to investment risks including the possible loss of the principal amount invested. The performance of a fund is not guaranteed and the value of units in a fund and the income accruing to the units, if any, may rise or fall. Past performance, payout yields and payments as well as any predictions, projections, or forecasts are not necessarily indicative of the future or likely performance, payout yields and payments of a fund. Any extraordinary performance may be due to exceptional circumstances which may not be sustainable. Dividend distributions, which may be either out of income and/or capital, are not guaranteed and subject to LGI's discretion. Any such dividend distributions will reduce the available capital for reinvestment and may result in an immediate decrease in the net asset value of the fund. Any references to specific securities are for illustration purposes and are not to be considered as recommendations to buy or sell the securities. It should not be assumed that investment in such specific securities will be profitable. There can be no assurance that any of the allocations or holdings presented will remain in the fund at the time this information is presented. Any information (which includes opinions, estimates, graphs, charts, formulae or devices) is subject to change or correction at any time without notice and is not to be relied on as advice. You are advised to conduct your own independent assessment and investigation of the relevance, accuracy, adequacy and reliability of any information or contained herein and seek professional advice on them. No warranty is given and no liability is accepted for any loss arising directly or indirectly as a result of you acting on such information. The fund may, where permitted by the prospectus, invest in financial derivative instruments for hedging purposes or for the purpose of efficient portfolio management. LGI, its related companies, their directors and/or employees may hold units of a fund and be engaged in purchasing or selling units of a fund for themselves or their clients.

This publication is issued in Singapore ©Lion Global Investors® Limited (UEN/ Registration No. 198601745D). All rights reserved. LGI is a Singapore incorporated company, and is not related to any corporation or trading entity that is domiciled in Europe or the United States (other than entities owned by its holding companies).